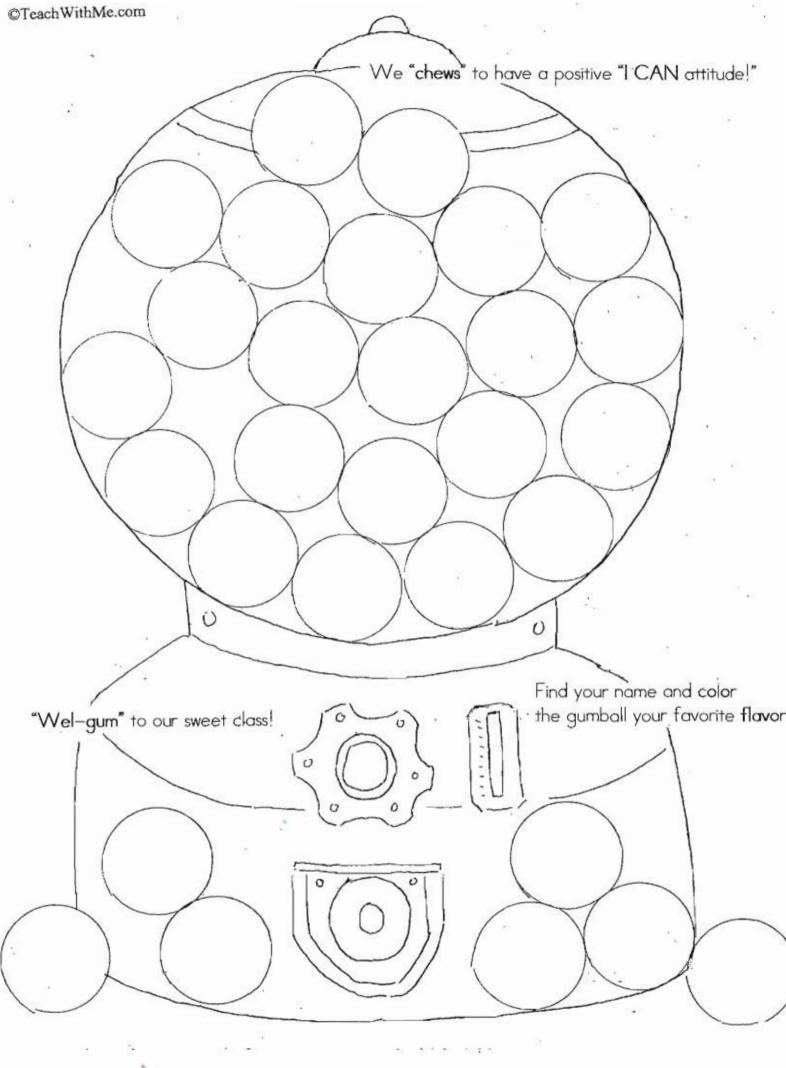


` .				·.			
cherry	eranne.	My ⊦av lemon	orite Flav	or Gumball blueberry	arape	watermelon	
cherry	orange ,	lemon	line	Dideberry	grape	watermeion	
	arenes.		time		A STATE OF		
		4					
-	÷	· · · · · · · · · · · · · · · · · · ·					
	•.						
-		9		14. 14.			
•	-						
		•.					
					*		
						· · · ·	
		· · ·					
		1.					+01.4
	····						
1.0			1.70	*			
	*						
matty					1.1.1.1 <u>.</u>		
Juan	8						
matt	Logan						
JAKE	SKylor		1				
Keih	Son	1.1	Kyle.	- hard stars	Claud		:
juson	A REAL PROPERTY AND A REAL	Cody	Payton	Eric	Ketsie	Jose	
Mrs. 17	Conrad	Zach	steve	Jean	pebbi	Krisi	
Total:	7 Total: 5	Total: 2	Total: 3	Total: 2	Total: 3	Total: 2	

8 1

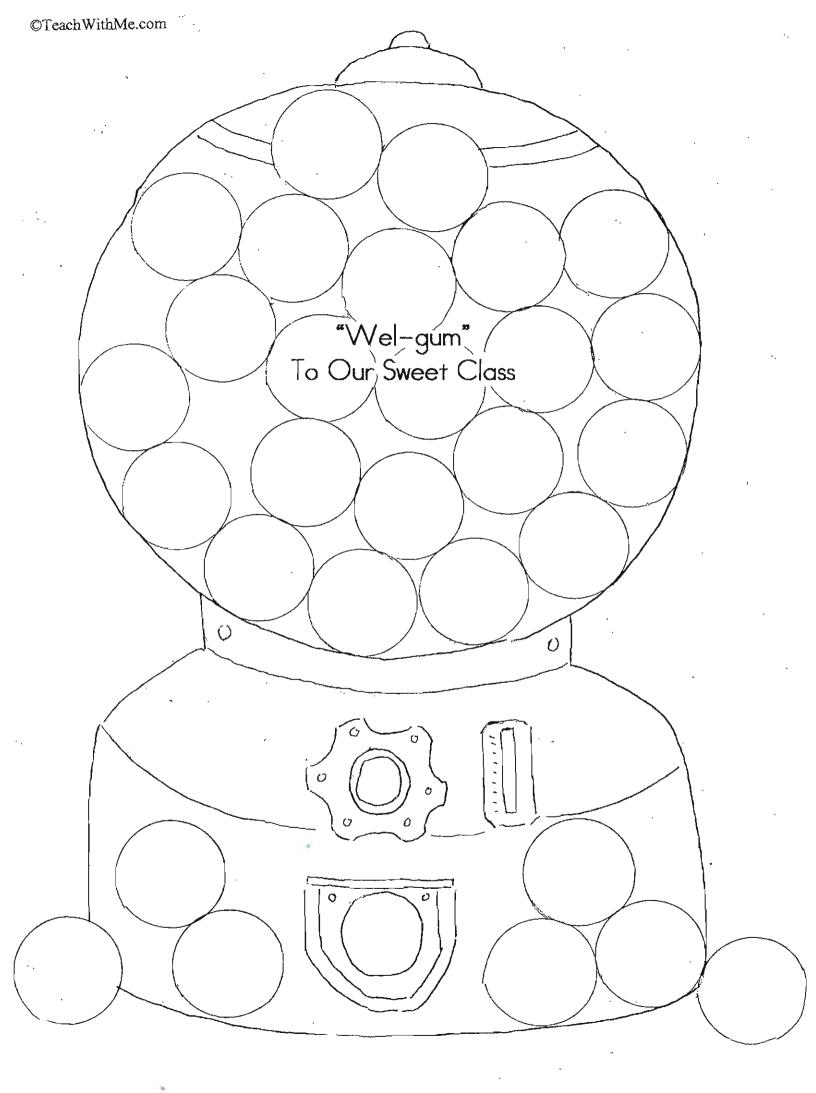
· -

а а с с с



Directions: Have students TRACE, WRITE then cut and glue this strip to the back of their paper, and then sign their name under it.

favorite flavor is fovorite flovor is




cherry	orange	nge lemon lime blueberry grape w			watermelon	
					0.1	
	orange	<mark>lemon</mark>	lime		grape	
Total:	Total:	Total:	Total:	Total:	Total:	Total:

My Favorite Flavor Gumball



Class Color Book





N/ly name is

My favorite color is

Graphing Time What's Your Favorite Color?

red	orange orange	yellow	green	blue	purple	pink	black	brown	white
red	orange	<mark>yellow</mark>	green		purple			brown	
Total	Total	Total	Total	Total	Total	Total	Total	Total	Total



Dear Families,

We are studying **colors**,

To make this a lot of fun for your child, I thought we'd feature a different color each week and pick ______ as our special day to have everyone wear that color. I'll take a group photo and that picture will become part of our class-made color book.

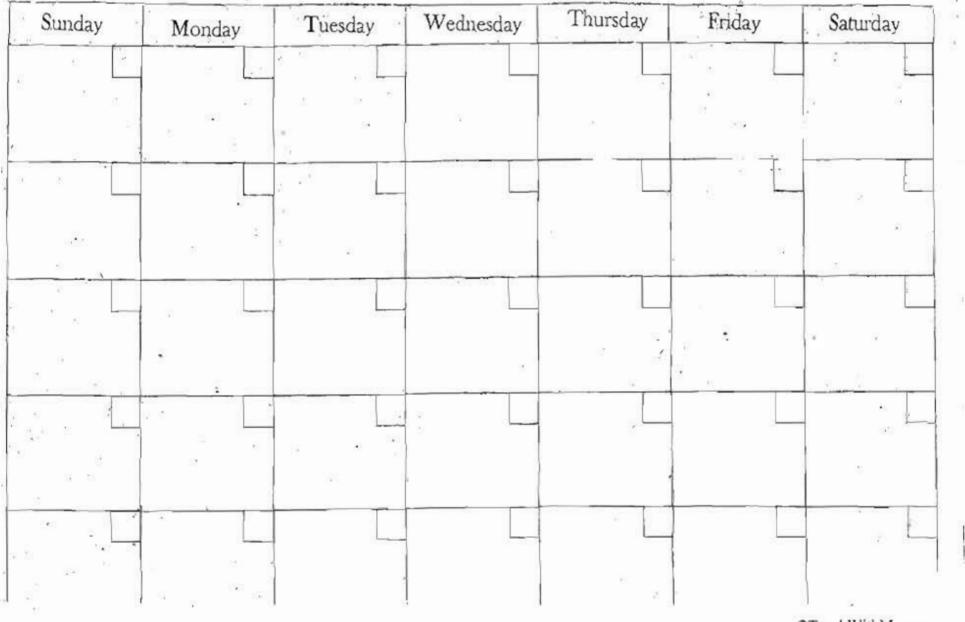
We will also be making a collage of pictures cut from magazines or catalogs that are that color. Please help your child page through magazines/catalogs and look for things that are pretty much a **solid color**, then **cut out at least 2** and bring them to school. They can do this all at once or bring them in on that particular color day. Please <u>write your child's name on the back of their pictures</u>.

For your convenience, I have attached calendars designating which week is what color and which day is color day. Thanks in advance for your cooperation.

Educationally Yours,









Take a moment and look at the class books that we've made!