

I made lots of friends I learned a lot.

I had a niee teacher.

I read tons of books.

I got good grade I'm going into 2n grade next year Rachel



Kelli has been a "fin-tastic" friend



She shares with

She plays with me at recess.

She is nice to

She helps me.

"fin-tastic" summer because ...


We dre going to visit my grandparents in Florida.

I will see Mickey Mouse and go on rides.

I will 90 swimming everyday.

I will ride my bike.


I can sleep late and



Run this template off on a variety of colored construction paper. Students choose one and cut it out. Students write why they'll have a fantastic summer vacation on a sheet of writing paper. When they are done, have them glue it to the bottom back of their fish. Students write their name on the bottom of the fish tail and glue their school photo to the top fish tail. Add wiggle eyes for more pizzazz..

Scatter the fish on a bulletin board covered in blue paper. For a 3D effect, add some "seaweed" by twirling various shades and lengths of green crepe paper to the bottom of the


board.




Run this template off on a variety of colored construction paper. Students choose one and cut it out. Students write why they'll have a fantastic summer vacation on a sheet of writing paper. When they are done, have them glue it to the bottom back of their fish. Students write their name on the bottom of the fish tail and glue their school photo to the top fish tail. Add wiggle eyes for more pizzazz..

Scatter the fish on a bulletin board covered in blue paper. For a 3D effect, add some "seaweed" by twirling various shades and lengths of green crepe paper to the bottom of the

board.



Run off on a variety of construction paper colors. Students choose one, cut it out and write why they've had a fantastic year on a separate sheet of paper. When they are done they glue their paper to the bottom of their fish. Add wiggle eyes for pizzazz. Have students write their name on the top tail, and glue their school picture on the bottom tail. Mount on a blue background bulletin board, or dangle back-to-back from the ceiling.



Run off on a variety of construction paper colors. Students choose a name out of a basket and write about their classmate. You could also let them choose their friend, making sure everyone has a partner. They sign their fish, glue their school photo to it, and then present their card to their friend. Add wiggle eyes for more pizzazz.

